# Key Manual Calibre



#### THE KNOLL KEY MANUAL

#### INTRODUCTION

The Knoll Key Manual was created to simplify and reduce the complexity of the specification, ordering process. It will also help answer general questions about keys/cores, installations of locks and related issues.

Each section of this manual contains three parts:

- 1) General facts and information about the product line.
- 2) A matrix containing the pattern numbers for keys, locks and housings.
- 3) Color pictures of all keys, locks and housings.

Some highlights of the manual are:

- \*Information by product line
- \*Old pattern#'s vs- new pattern#'s
- \*Effectivity dates
- \*Current production information
- \*Discontinued product information
- \*Helpful hints to determine what a customer needs

The information in this manual can be shared with other Knoll Associates, Customer and Knoll Dealers.

Knoll Key Manual Committee members: Elsa Boorse, EG Mary DeFazio, EG Robin Hahn, EG Karen Miller, EG

#### Helpful Hints for Identity

The following are some helpful hints to try to insure the right part numbers are given. It is helpful if they know what product they have and approximate purchase date. In the back of this section you will find what was available for places to look for ID labels. Be careful if you think you may be dealing with EG miscellaneous or Studio product. Refer to appropriate sections.

#### 1) I NEED A KEY

#### If: Key is "K"

K= Could be system 6 classic – ask if core is oval or round – If oval be sure to ask for profile letter (SB-K)and number). This is required to check Reff section for available numbers.

K= Could be Reff DOM – ask if

K= Could be Calibre, Reff, Magnusson, Derby, Morrison, Currents, Equity or Dividends – All of these take the same key.

#### If: Key is "E"

E= Could be system 6 classic – ask if core is oval or round – if oval be sure to ask for profile letter (SB-E )and number). This is required to check Reff section for available numbers.

E= Could be Calibre if round – if so, key only is not available –must order core and key. See Calibre section 1991-1995.

#### If: Key is "S"

S= Should be Shaw Walker or Calibre 1991-1995.

#### If: Key is "H"

H= Could be Equity or Calibre

#### 2) I NEED A CORE

#### If: Core is Oval

This would be System 6 Classic. Be sure to ask if it is for a gang lock, flip lock or hinge lock. These are available in several finishes (see Reff section). You will also want to know what profile. Be sure the Customer is aware of the list price since these are very expensive.

#### If: Core is Round

This could just about be any of our products:

Pundra – Reff

DOM – Reff

ESP – All other systems

Equity

3) Where can I find an ID label if I don't know what product furniture I have?

See the back of this section for information available about placement of labels.

4) In the late 80's early 90's Knoll sold file cabinets that were made for Knoll by a company called All Steel.

Easy identification: KF-----We do not have any inventory and are not able to furnish a reference phone number or contact.

5) In the late 80's early 90's Knoll sold the Derby Desk system that was manufactured by a company called Alma Desk. This was prior to production being moved to Toronto.

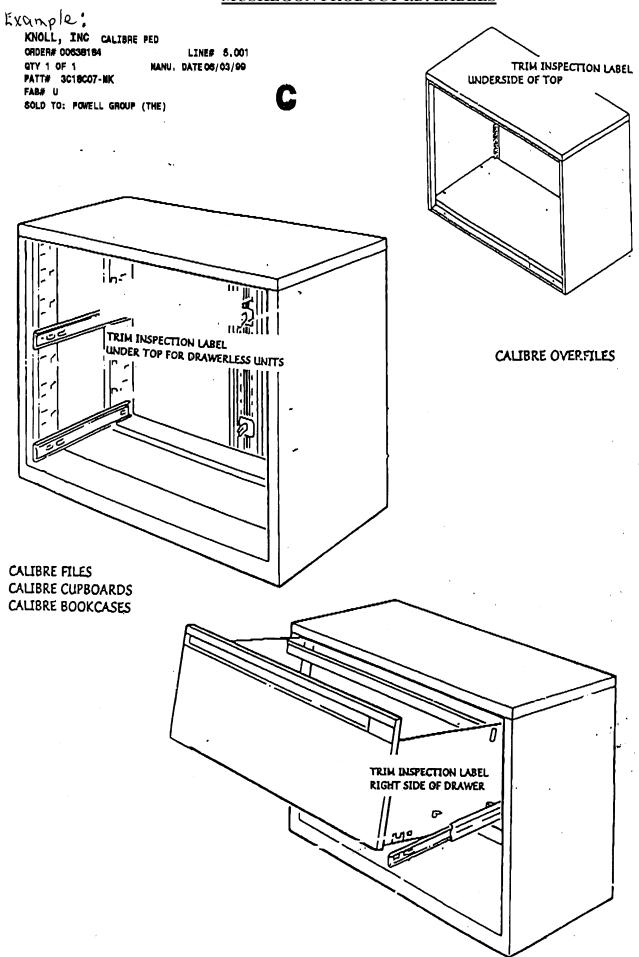
Easy identification: S-----

We do not have any inventory and are not able to furnish a reference phone number or contact.

#### EAST GREENVILLE PRODUCT I.D. LABELS

- 1) **Morrison double wide pedestals:** Attached to the underside of the top drawer.
- 2) **Morrison double door cabinets:** Attached to the underside of the top drawer.
- 3) **Morrison Options Overheads:** Attached to the underside of the top.
- 4) **Morrison Kiosks:** Attached to the underside of the top.
- 5) **Cabinets:** Attached to the underside of the far right top drawer or door.
- 6) **Zapf metal overheads:** Attached to the right, inside edge of the front overhang.
- 7) **Stephens Wood Overheads:** Attached to the right outside back.
- 8) **Options Overheads:** Attached to the underside of the top.

#### MUSKEGON PRODUCT I.D. LABELS



#### **TORONTO PRODUCT I.D. LABELS**

#### 1. Worksurfaces

• Apply to underneath of worksurface.



Transaction top: Apply to the bottom side of worksurface at bracketry routing.




#### 2. **Support Components**

Not applicable.

#### 3. Overhead Storages

For Assembled Overhead: Apply to the back faceboard.



 For KnockDown Overhead: Apply to underneath of U-Shelf. Not applicable on any other wood parts.



#### 4. Pedestals & Office Companion

• For B/B/F & F/F: Apply to the interior of file drawer (if its a File/File, it will be applied to the 2<sup>nd</sup> drawer), beside inspection label.





#### 4.0 Peds & Office Companions - continued

• For Open & Hinged Door(s): Apply to the right hand side underneath of the adjustable shelf, beside inspection label.



• Office Companion: Apply to the right hand side underneath of compartment shelf.



#### 5. Cabinets & Office Towers

• F/F/F, F/F/F, HD+B/B/F, HD+F/F, HD+F/F/F: Apply to the interior of File drawer, beside inspection label.





• Open Bookcase, Open+HD below, Wardrobe HD+Shelves, Audio Visual with 2 sets of HD+2 pull out shelves: Apply to underneath right hand side of bottom adjustable shelf, beside inspection label.



 Wardrobe Hinged Door(s) without Shelf: Apply to the right hand gable, below the bottom hinge, beside inspection label.



### 5. Cabinets & Office Towers - continued

• Office Tower: Apply to the interior of bottom File, beside inspection label.



#### Calibre Files/Peds 5/19/00- Present

• Morrison/Reff

Mfg ESP

Changed to Universal Core-Key System
See section 2 -Universal
Universal style –
C in 4<sup>th</sup> position of Pattern number

- Standard Number Range
  - -K001 K250

\*Reff also has a K profile-be sure K core in question is round

- Special Number Range
  - -K500+

\*Must be special ordered through Custom Product Development

- Special Series
  - -A,B,C,D,F P/N Example: ASPECB1Q

\*These are generally used for specific clients IE-IBM where keying unlike other Clients is required – Key way (slot), mechanism and machining is different

A - single cut key

I - double cut key

\*See Special Series Matrix

**Equity** Mfg Hudson

#### Changed to Universal Core-Key system

See section 2

Universal style -

C in 4<sup>th</sup> position of Pattern number

#### \*\* Still available with the Equity H style core/key

A in 4<sup>th</sup> position of Pattern number

-Key -

Single Bit – Number stamped on Key Number sequence – H6001 – H6050

-Core -

Number stamped on core Installation Key – YES H6RK stamped on installation key

#### -Housing -

Flip Door – Brass Drawer-Brass

## **Calibre – Files** 3/95-5/19/00

• Pre Universal System

Could be keyed to:

Equity -

Mfg Hudson

A in  $4^{th}$  position of Pattern number A = H series keys

-Key -

Single Bit – Number stamped on Key Number sequence – H001 – H6250

-Core -

Number stamped on core Installation key – YES H6RK stamped on installation key

-Housing -

-Drawer – Black

-Flip Door - Chrome

Morrison – Reff

Mfg - ESP

C in  $4^{th}$  position of Pattern number C = K series keys

-Key -

Single Bit – Number stamped on Key Number sequence – K001 – K250

-Core - Black

Number stamped on core Installation Key – YES CK2511 stamped on installation key

-Housing - Chrome

<sup>\*</sup> Key is the same as standard Morrison/Reff product – however the core is different \*

## **Calibre – Files 1991-1995**

#### • Introduced in 1991

Could be keyed to:

Equity -

Mfg Hudson

A in 4<sup>th</sup> position of Pattern number A = H series keys

-Key -

Single Bit – Number stamped on Key Number sequence – H001 – H6250

-Core -

Number stamped on core Installation key – YES H6RK stamped on installation key

-Housing -

-Drawer – Black

-Flip Door - Chrome

#### Shaw Walker/Calibre -

Mfg National Lock

B in  $4^{th}$  position of Pattern number B = S series keys

-Key -

Double Bit – Number stamped on Key Number sequence – S11 – S50

-Core –

Number stamped on core Installation Key – YES S stamped on installation key

-Housing - Black

Morrison- Mfg ESP

C in  $4^{th}$  position of Pattern number C = K series keys

-Key –

Single Bit – Number stamped on Key Number sequence – K001 – K250

-Core – Black

Number stamped on core Installation Key – YES CK2511 stamped on installation key

-Housing – Chrome

Reff – National Lock

D in  $4^{th}$  position of Pattern number D = E series keys

-Key -

Double Bit – Number stamped on Key Number Sequence – E1 – E50

-Core –

Number stamped on core Installation Key – YES M500 Stamped on installation key

-Housing - Black

\* In 1995 B, C, D all became K series core/keys, however the core was different from the standard Reff and Morrison product.

The keys were interchangeable.

### CALIBRE REPLACEMENT LOCK MATRIX (5/19/00 TO PRESENT)

PRODUCT	SHIP DATE CHANGED TO UNIVERSAL	CORE NEEDED (PICTURE PAGE#1,20,23)	CUT KEY ONLY (PICTURE PAGE#3,4)	KEY BLANKS (PICTURE PAGE#5,6)	CHANGE KEY (PICTURE PAGE#7,8)	MASTER KEY (PICTURE PAGE#9,10)
Pedestal (K Keyed)	5/19/00	HLKRKRAN	HLKRKKEY	HLKRKBLANK	HLKRKCHANGE	HLKRKMASTER
Pedestal (H Keyed)	5/19/00	HLKR5ZNA(A/C)RAN	HLKRALCKEHKEY	HLKRALCKEHKEY*	HLKRAKC	HLKRAKM
Doublewide Ped (K Keyed)	5/19/00	HLKRKRAN	HLKRKKEY	HLKRKBLANK	HLKRKCHANGE	HLKRKMASTER
Doublewide Ped (H Keyed)	5/19/00	HLKR5ZNA(A/C)RAN	HLKRALCKEHKEY	HLKRALCKEHKEY*	HLKRAKC	HLKRAKM
Hybrid/Files w/Drawers(K Key)	5/19/00	HLKRKRAN	HLKRKKEY	HLKRKBLANK	HLKRKCHANGE	HLKRKMASTER
Hybrid/Files w/Drawers(H Key)	5/19/00	HLKR5ZNA(A/C)RAN	HLKRALCKEHKEY	HLKRALCKEHKEY*	HLKRAKC	HLKRAKM
Hybrid/Files w/Flipper (K Key)	5/19/00	HLKRKRAN	HLKRKKEY	HLKRKBLANK	HLKRKCHANGE	HLKRKMASTER
Hybrid/Files w/Flipper (H Key)	5/19/00	HLKR5ZNA(A/C)RAN	HLKRALCKEHKEY	HLKRALCKEHKEY*	HLKRAKC	HLKRAKM
Overfile (K Keyed)	5/19/00	HLKRKRAN	HLKRKKEY	HLKRKBLANK	HLKRKCHANGE	HLKRKMASTER
Overfile (H Keyed)	5/19/00	HLKR5ZNA(A/C)RAN	HLKRALCKEHKEY	HLKRALCKEHKEY*	HLKRAKC	HLKRAKM
Overdesk (K Keyed)	5/19/00	HLKRKRAN	HLKRKKEY	HLKRKBLANK	HLKRKCHANGE	HLKRKMASTER
Overdesk (H Keyed)	5/19/00	NOT APPLICABLE	NOT APPLICABLE	NOT APPLICABLE	NOT APPLICABLE	NOT APPLICABLE
Wardrobes (K Keyed)	5/19/00	HLKRKRAN	HLKRKKEY	HLKRKBLANK	HLKRKCHANGE	HLKRKMASTER
Wardrobes (H Keyed)	5/19/00	HLKR5ZNA(A/C)RAN	HLKRALCKEHKEY	HLKRALCKEHKEY*	HLKRAKC	HLKRAKM

<sup>\*</sup>When ordering, place the notation "BLANK" in the description.

## CALIBRE REPLACEMENT HOUSING MATRIX (5/19/00 TO PRESENT)

PRODUCT	SHIP DATE CHANGED TO UNIVERSAL	UNIVERSAL HOUSING PART NUMBER	PICTURE PAGE NUMBER
Pedestal (K Keyed)	5/19/00	KR1C69286G01	11
Pedestal (H Keyed)	5/19/00	KR1C69286G03	12
Doublewide Ped (K Keyed)	5/19/00	KR1C69286G01	11
Doublewide Ped (H Keyed)	5/19/00	KR1C69286G03	12
Hybrid/Files w/Drawers (K Key)	5/19/00	KR1C69284H01	15
Hybrid/Files w/Drawers (H Key)	5/19/00	KR1C69284H03	16
Hybrid/Files w/Flipper (K Key)	5/19/00	KR1C69285G01	17
Hybrid/Files w/Flipper (H Key)	5/19/00	KR1C69285G03	18
Overfile (K Keyed)	5/19/00	KR6D07110H01	19
Overfile (H Keyed)	5/19/00	HLKR5ZNAARAN*	20
Overdesk (K Keyed)	5/19/00	KR6D07109H01**	21
Overdesk (H Keyed)	5/19/00	NOT APPLICABLE	NOT APPLICABLE
Wardrobes (K Keyed)	5/19/00	KR1C69284H01	15
Wardrobes (H Keyed)	5/19/00	KR1C69284H03	16

<sup>\*</sup>Customer will receive 1 Housing, Core and Key when this is ordered.

<sup>\*\*</sup> This part# is valid for product purchased from 5/19/00 to 11/00. Any products purchased from 11/00 to present should use part# KR7727C12G02.

### CALIBRE REPLACEMENT LOCK MATRIX (3/95 TO 5/19/00)

PRODUCT	SHIP DATE CHANGED TO UNIVERSAL	CORE NEEDED (PICTURE PAGE#22,23,24,25)	CUT KEY ONLY (PICTURE PAGE# 3,4)	KEY BLANKS (PICTURE PAGE#5,6)	CHANGE KEY (PICTURE PAGE#7,8)	MASTER KEY (PICTURE PAGE#9,10)
Pedestal (K Keyed)	5/19/00	HLKR5ZNCCRAN	HLKRKKEY	HLKRKBLANK	HLKRKCHANGE	HLKRKMASTER
Pedestal (H Keyed)	5/19/00	HLKR5ZNACRAN	HLKRALCKEHKEY	HLKRALCKEHKEY*	HLKRAKC	HLKRAKM
Doublewide Ped (K Keyed)	5/19/00	NOT APPLICABLE	NOT APPLICABLE	HLKRKBLANK	NOT APPLICABLE	NOT APPLICABLE
Doublewide Ped (H Keyed)	5/19/00	NOT APPLICABLE	NOT APPLICABLE	HLKRALCKEHKEY*	NOT APPLICABLE	NOT APPLICABLE
Hybrid/Files w/Drawers(K Key)	5/19/00	HLKR5ZNCCRAN	HLKRKKEY	HLKRKBLANK	HLKRKCHANGE	HLKRKMASTER
Hybrid/Files w/Drawers(H Key)	5/19/00	HLKR5ZNACRAN	HLKRALCKEHKEY	HLKRALCKEHKEY*	HLKRAKC	HLKRAKM
Hybrid/Files w/Flipper (K Key)	5/19/00	HLKR5ZNCCRAN	HLKRKKEY	HLKRKBLANK	HLKRKCHANGE	HLKRKMASTER
Hybrid/Files w/Flipper (H Key)	5/19/00	HLKR5ZNACRAN	HLKRALCKEHKEY	HLKRALCKEHKEY*	HLKRAKC	HLKRAKM
Overfile (K Keyed)	5/19/00	HLKR5ZNCARAN	HLKRKKEY	HLKRKBLANK	HLKRKCHANGE	HLKRKMASTER
Overfile (H Keyed)	5/19/00	HLKR5ZNAARAN	HLKRALCKEHKEY	HLKRALCKEHKEY*	HLKRAKC	HLKRAKM
Overdesk (K Keyed)	5/19/00	HLKR5ZNCCRAN	HLKRKKEY	HLKRKBLANK	HLKRKCHANGE	HLKRKMASTER
Overdesk (H Keyed)	5/19/00	NOT APPLICABLE	NOT APPLICABLE	NOT APPLICABLE	NOT APPLICABLE	NOT APPLICABLE
Wardrobes (K Keyed)	5/19/00	HLKR5ZNCCRAN	HLKRKKEY	HLKRKBLANK	HLKRKCHANGE	HLKRKMASTER
Wardrobes (H Keyed)	5/19/00	HLKR5ZNACRAN	HLKRALCKEHKEY	HLKRALCKEHKEY*	HLKRAKC	HLKRAKM

<sup>\*</sup>When ordering place the notation "BLANK" in the description.

### CALIBRE REPLACEMENT HOUSING MATRIX (3/95 TO 5/19/00)

PRODUCT	SHIP DATE CHANGED TO UNIVERSAL	OLD STYLE HOUSING PART NUMBER	PICTURE PAGE NUMBER
Pedestal (K Keyed)	5/19/00	HLKR1C69017G03	26
Pedestal (H Keyed)	5/19/00	HLKR1C69017G02	27
Doublewide Ped (K Keyed)	5/19/00	NOT APPLICABLE	NOT APPLICABLE
Doublewide Ped (H Keyed)	5/19/00	NOT APPLICABLE	NOT APPLICABLE
Hybrid/Files w/Drawers (K Key)	5/19/00	HLKR1379594	28
Hybrid/Files w/Drawers (H Key)	5/19/00	HLKR1379581	29
Hybrid/Files w/Flipper (K Key)	5/19/00	HLKR1C69026G02	30
Hybrid/Files w/Flipper (H Key)	5/19/00	HLKR1C69026G01	31
Overfile (K Keyed)	5/19/00	HLKR5ZNCARAN*	24
Overfile (H Keyed)	5/19/00	HLKR5ZNAARAN*	25
Overdesk (K Keyed)	5/19/00	HLKR7662C52H01	32
Overdesk (H Keyed)	5/19/00	NOT APPLICABLE	NOT APPLICABLE
Wardrobes (K Keyed)	5/19/00	HLKR1379594	28
Wardrobes (H Keyed)	5/19/00	HLKR1379581	29

<sup>\*</sup>Customer will receive 1 Housing, Core and Key when this is ordered.

## CALIBRE REPLACEMENT LOCK MATRIX (1991 TO 3/95)

SHAW WALKER	CORE NEEDED (PICTURE PAGE#33)	CUT KEY ONLY (PICTURE PAGE#34)	KEY BLANKS (PICTURE PAGE#35)	CHANGE KEY (PICTURE PAGE#36)	MASTER KEY (PICTURE PAGE#37)
Files	HLKR5ZNBC	HLKRSWSKEY	HLKRSWSBLANK	HLKRSWSCHANGE	HLKRSWSMASTER
Cabinets	HLKR5ZNBC	HLKRSWSKEY	HLKRSWSBLANK	HLKRSWSCHANGE	HLKRSWSMASTER
Wardrobes	HLKR5ZNBC	HLKRSWSKEY	HLKRSWSBLANK	HLKRSWSCHANGE	HLKRSWSMASTER

EQUITY	CORE NEEDED (PICTURE PAGE#23)	CUT KEY ONLY (PICTURE PAGE#4)	KEY BLANKS (PICTURE PAGE#6)	CHANGE KEY (PICTURE PAGE#8)	MASTER KEY (PICTURE PAGE#10)
Files	HLKR5ZNACRAN	HLKRALCKEHKEY	HLKRALCKEHKEY*	HLKRAKC	HLKRAKM
Cabinets	HLKR5ZNACRAN	HLKRALCKEHKEY	HLKRALCKEHKEY*	HLKRAKC	HLKRAKM
Wardrobes	HLKR5ZNACRAN	HLKRALCKEHKEY	HLKRALCKEHKEY*	HLKRAKC	HLKRAKM

MORRISON	CORE NEEDED (PICTURE PAGE#1)	CUT KEY ONLY (PICTURE PAGE#3)	KEY BLANKS (PICTURE PAGE#5)	CHANGE KEY (PICTURE PAGE#7)	MASTER KEY (PICTURE PAGE#9)
Files	HLKR5ZNCCRAN	HLKRKKEY	HLKRKBLANK	HLKRKCHANGE	HLKRKMASTER
Cabinets	HLKR5ZNCCRAN	HLKRKKEY	HLKRKBLANK	HLKRKCHANGE	HLKRKMASTER
Wardrobes	HLKR5ZNCCRAN	HLKRKKEY	HLKRKBLANK	HLKRKCHANGE	HLKRKMASTER

REFF	CORE NEEDED (PICTURE PAGE#38)	CUT KEY ONLY	KEY BLANKS	CHANGE KEY (PICTURE PAGE#39)	MASTER KEY (PICTURE PAGE#40)
Files	HLKR5ZNDC	NOT AVAILABLE	NOT AVAILABLE	HLKR5ZNDACHANGE	HLKRM1458716
Cabinets	HLKR5ZNDC	NOT AVAILABLE	NOT AVAILABLE	HLKR5ZNDACHANGE	HLKRM1458716
Wardrobes	HLKR5ZNDC	NOT AVAILABLE	NOT AVAILABLE	HLKR5ZNDACHANGE	HLKRM1458716

<sup>\*</sup>When ordering place the notation "BLANK" in the description.

## CALIBRE REPLACEMENT HOUSING MATRIX (1991 TO 3/95)

SHAW WALKER	OLD STYLE HOUSING PART NUMBER	PICTURE PAGE NUMBER
Files	HLKR1379578	41
Cabinets	HLKR1379578	41
Wardrobes	HLKR1379578	41

EQUITY	OLD STYLE HOUSING PART NUMBER	PICTURE PAGE NUMBER
Files	HLKR1379581	29
Cabinets	HLKR1379581	29
Wardrobes	HLKR1379581	29

MORRISON	OLD STYLE HOUSING PART NUMBER	PICTURE PAGE NUMBER
Files	HLKR1379594	28
Cabinets	HLKR1379594	28
Wardrobes	HLKR1379594	28

REFF	OLD STYLE HOUSING PART NUMBER	PICTURE PAGE NUMBER
Files	HLKR1379578	41
Cabinets	HLKR1379578	41
Wardrobes	HLKR1379578	41

## SPECIAL SERIES REPLACEMENT CORE MATRIX (APPLIES TO ALL SYSTEMS FURNITURE EXCEPT CALIBRE FILES WHERE NOTED)

#### OLD STYLE CORE (PRIOR TO 5/1/00)

**NEW STYLE CORE (POST 5/1/00)** 

KRCORE(A/B/C/D)SPECQ KRCORE(I)SPECQ (A/B/C/D)SPEC(\*)Q = No Charge (I)SPEC(\*)Q = Billable

CUT KEY KEY BLANKS CHANGE KEY

KR6200200(A/B/C/D)MQ HLKR(A/B/C/D)BLANKQ KR6200200(I)MQ HLKR(I)BLANKQ

HLKR6200400Q(FITS A/B/C/D)

HLKR(I)BLANKQ HLKR6200400(I)Q

MASTER KEYS (HOTLINE)

MASTER KEYS (STD. ORDER ENTRY)

HLKR6200300Q (FITS A/B/C/D) HLKR6200300(I)Q (A/B/C/D)MASTERQ (I)MASTERQ

#### **CALIBRE FILES CORE & KEY**

#### PRIOR TO 7/1/00 (THIN FACE)

KRCORE(A/B/C/D)SPECQC KRCORE (I)SPECQC

#### POST 7/1/00 (STANDARD FACE)

(A/B/C/D)SPEC(\*)QC = No Charge (I)SPEC(\*)QC = No Charge (A/B/C/D)SPECB(\*)QC = No Charge (I)SPECB(\*)QC = No Charge

Key Blank = No Stamping Change = KCK505 Master = KMK505

<sup>\*</sup>Same order procedure applies as the Universal Lock Policy. This () equals the quantity for a specific key number.

<sup>\*</sup>Same order procedure applies as the Universal Lock Policy. This () equals the quantity for a specific key number.

<sup>\*\*</sup>Available key numbers are: A/B/C/D = 1-250 & 501-565 I = 1-500

<sup>\*\*\*</sup>Keys are stamped as follows: Cut Key = Stamped with Key#

# CALIBRE CORE AND KEY HLKRKRAN



Page 1 11/20/02

#### CALIBRE KEY "K" HLKRKKEY





Page 3 11/20/02


# CALIBRE KEY "H" HLKRALCKEHKEY



Page 4 11/20/02

## CALIBRE KEY BLANK "K" HLKRKBLANK





Page 5 11/20/02

# CALIBRE KEY BLANK "H" HLKRALCKEKEY\*



Page 6 11/20/02

# CALIBRE CHANGE KEY "K" HLKRKCHANGE



Page 7 11/20/02

# CALIBRE CHANGE KEY "H" HLKRAKC





Page 8 11/20/02

## CALIBRE MASTER KEY "K" HLKRKMASTER






Page 9 11/20/02


# CALIBRE MASTER KEY "H" HLKRAKM



Page 10 11/20/02


# CALIBRE, DIVIDENDS PEDESTAL AND DOUBLEWIDE "K" HOUSING KR1C69286G01






PAGE 11 11/20/02


# CALIBRE PEDESTAL AND CALIBRE DOUBLEWIDE "H" HOUSING KR1C69286G03






PAGE 12 11/20/02

# CALIBRE HOUSING "K" FOR FILES W/ DRAWERS AND WARDROBES KR1C69284H01



PAGE 15


# CALIBRE FILE W/DRAWERS AND WARDROBE "H" HOUSING KR1C69284H03






PAGE 16


# CALIBRE FLIPPER DOOR "K" HOUSING KR1C69285G01





PAGE 17 5/8/01


# CALIBRE FLIPPER DOOR "H" HOUSING KR1C69285G03






PAGE 18 11/20/02

#### CALIBRE OVERFILE HOUSING "K" CORE KR6D07110H01



PAGE 19 11/20/02

#### CALIBRE HOUSING FOR "H" OVERFILE HLKR5ZNAARAN




PAGE 20 11/20/02

#### CALIBRE OVERDESK UNIT "K" CORE KR6D07109H01




PAGE 21 11/20/02

## CALIBRE CORE FOR "K" PEDESTALS, FILES WITH DRAWERS AND FLIPPER, OVERFILE AND OVERDESK HLKR5ZNCCRAN



Page 22 11/20/02

## CALIBRE CORE "H" FOR PEDESTALS, FILES WITH DRAWER AND FLIPPER, OVERFILE AND OVERDESK HLKR5ZNACRAN



Page 23 11/20/02

#### CALIBRE CORE AND HOUSING FOR A "K" OVERFILE HLKR5ZNCARAN



PAGE 24 11/20/02

#### CALIBRE CORE AND HOUSING FOR "H" OVERFILE HLKR5ZNAARAN



PAGE 25 11/20/02

### CALIBRE HOUSING FOR A "K" CORE PEDESTAL HLKR1C69017G03




PAGE 26 11/20/02

## CALIBRE HOUSING FOR A "H" CORE PEDESTAL HLKR1C69017G02



PAGE 27 11/20/02

## CALIBRE HOUSING FOR "K" FILES WITH DRAWERS AND WARDROBE HLKR1379594



PAGE 28 11/20/02


## CALIBRE HOUSING FOR "H" FILES WITH DRAWERS AND WARDROBES HLKR1379581





PAGE 29 11/20/02

#### CALIBRE HOUSING FOR "K" FILE WITH FLIPPER DOOR HLKR1C69026G02



PAGE 30 11/20/02

### CALIBRE HOUSING FOR "H" FILE WITH FLIPPER HLKR1C69026G01



PAGE 31 11/20/02

#### CALIBRE HOUSING FOR "K" OVERDESK HLKR7662C52H01



PAGE 32 11/20/02

#### CALIBRE FILE CORE FOR SHAW WALKER LOCK HLKR5ZNBC





PAGE 33

#### CALIBRE FILE SHAW WALKER CUT KEY ONLY HLKRSWSKEY



PAGE 34 11/20/02

#### CALIBRE FILE SHAW WALKER BLANK KEY HLKRSWSBLANK





PAGE 35 11/20/02

## CALIBRE FILE, SHAW WALKER CHANGE KEY HLKRSWSCHANGE



PAGE 36 11/20/02

### CALIBRE FILE, SHAW WALKER MASTER KEY HLKRSWSMASTER



PAGE 37 11/20/02

#### CALIBRE FILE, REFF CORE AND KEY HLKR5ZNDC



PAGE 38 11/20/02

#### CALIBRE REFF CHANGE KEY HLKR5ZNDACHANGE



PAGE 39 11/20/02

#### CALIBRE FILE, REFF MASTER KEY HLKRM1458716



PAGE 40 11/20/02

#### CALIBRE FILE SHAW WALKER AND REFF HOUSING HLKR1379578



PAGE 41 11/20/02